FAISAL CHAKIKI FULLSTACK WEB DEVELOPER

KONTAK

+6285742385602



faisalchakiki99@gmail.com



https://github.com/faisalchakiki



https://www.linkedin.com/in/faisal-chakiki/

RINGKASAN

A Fresh Graduate interested in becoming a programmer, started self-taught and finally decided to take part in training at Bootcamp. someone who always wants to learn new things, is hardworking, and is experienced in building applicationns such as ordering movie tickets, restaurant services, chart, and so on using ExpressJs, ReactJs, React Native, VueJs etc.

PENDIDIKAN

DICODING INDONESIA (2023)

Take course Backend Developer

FAZZTRACK (NOV 2022 - FEB 2023)

Bootcamp Fullstack Web Developer

MA D BAITO SUNAN PLUMBON (2019 -2022)

Ilmu Bahasa dan Budaya

SERTIFIKASI

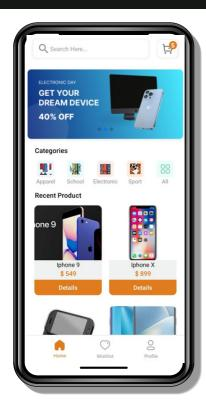
- Graduate Bootcamp Fullstack Web Develope
- 2 Sertifikat Belajar di Dicoding

KEMAMPUAN

- HARD SKILL
 - HTML
 - CSS
 - JAVASCRIPT
 - VUE JS
 - REACT JS
 - REACT NATIVE
 - NUXT
 - NEXT
 - EXPRESS JS
 - PostgreeSQL
 - TAILWIND CSS
 - BOOSTRAP

• SOFT SKILL

- Responsible
- Problem Solving
- Adaptive
- Manajemen Waktu

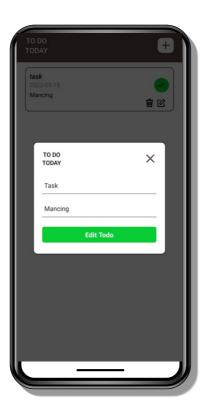


TAKTIK SHOP

Display for e-commerce applications made from React Native Expo, this project is still in the form of a display because data from the backend side has not been generated.

Repository Link

https://github.com/faisalchakiki/rn-ecommerce



TODO TODAY

APK Todo List to make it easier for you to manage your time.

Repository Link

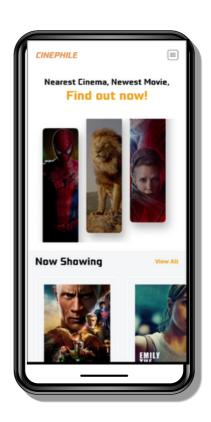
https://github.com/faisalchakiki/todofe-rn

CHINEPHILE

Cinema ticket booking application. makes it easy for someone to order cinema tickets online made using the React Native.

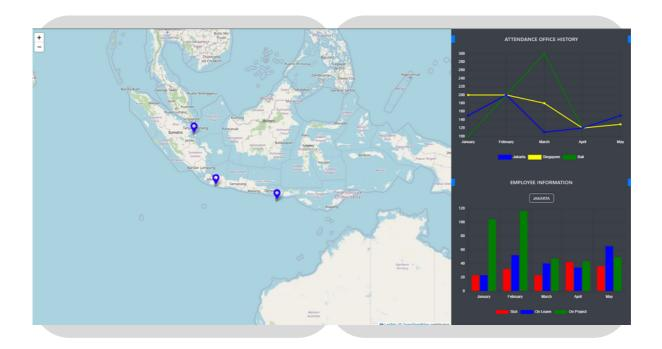
Repository Link

https://github.com/faisalchakiki/rn-cinephile



Company Employee Information

https://company-absence.vercel.app/



Summarizes company employee attendance data in a chart. built using ReactJs.

Features:

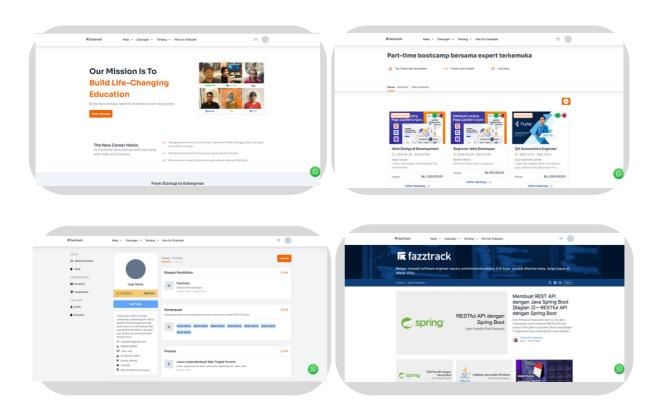
- Maps that have been purchased mark to indicate the location of the company.
- Line chart to know attendance statistics in the office
- Bar chart to find statistical information in each office such as sick, on leave, on projects.
- To replace the existing office data on the bar chart, press the mark on the map.

Repository Link

https://github.com/faisalchakiki/company_absence

Fazz Course

https://fazztrack-web-nuxt.vercel.app



This website is a copy of the fazztrack web which has admin features such as manipulating Minicamp data and Online Course data. Made by 2 people using Vue JS (Nuxt and Vuex).

Repository Link

https://github.com/fazztrack-vue/fazztrack-web-nuxt